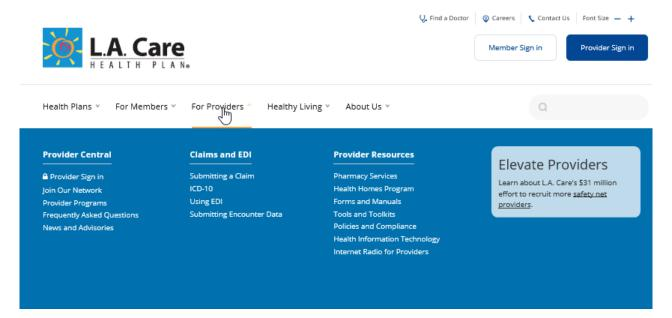


Health Education, Cultural & Linguistic Services Materials Portal

- 1. Go to www.lacare.org
- 2. Under "For Providers" tab, click on "Tools and Toolkits".



3. You will be redirected to the Tools and Toolkits page. Scroll down and click on "Go to Health Ed Tools"



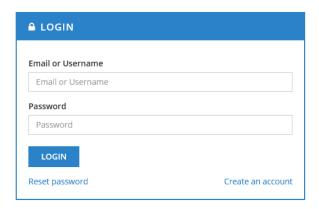




4. You will be redirected to Health Education Tools page. Click on first bulleted hyperlink: "Order free health education and cultural and linguistic services materials."

Health Education/ Cultural & Linguistic Services Tools

- As a benefit of partnering with L.A. Care, we offer you and your patients several types of health education resources:
 - · Order free health education and C & L resources materials.
 - Free health education classes and seminars at L.A. Care's Family Resource Centers in <u>Boyle Heights</u>, <u>East L.A.</u>, <u>Inglewood</u>, <u>Lynwood</u>, <u>Pacoima</u> and <u>Palmdale</u>. Topics include smoking cessation, diabetes management and more.
 - Health education information on topics such as asthma, oral health, pregnancy and more all in a printer friendly format.
- Refer L.A. Care members to free Health Education, Cultural and Linguistic Services (Writeable PDF)
- 5. Once directed to the Health Education Materials Portal, create an account to access the site of materials (An account is necessary to be able to place orders).

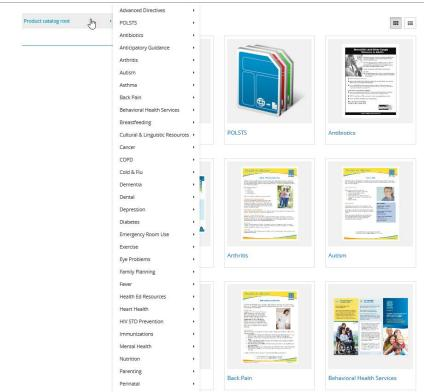






6. Browse for desired topics you would like to order.

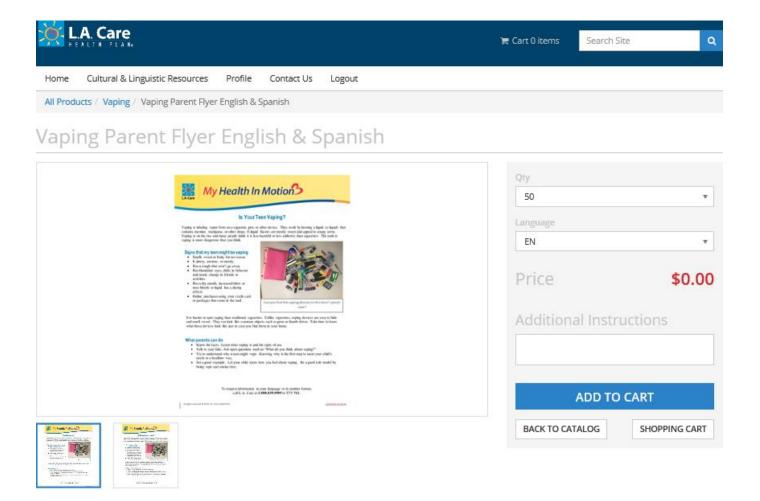








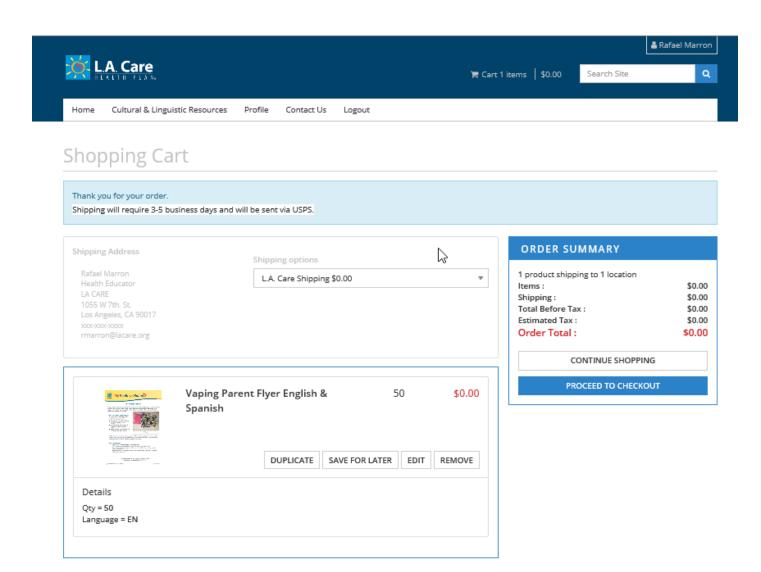
7. Select quantity and language, and add to cart.







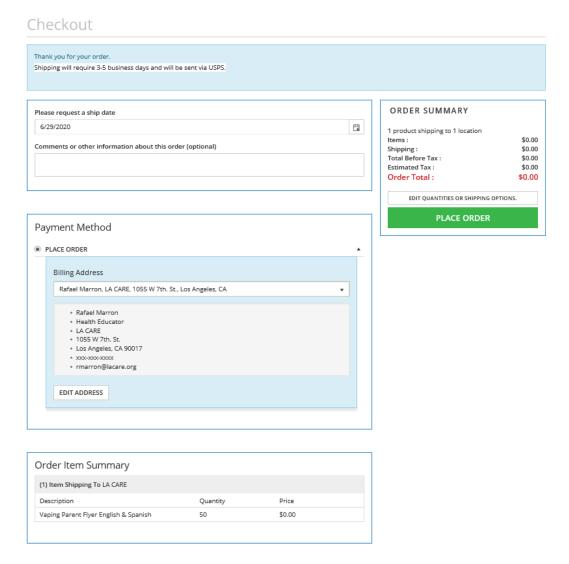
8. Double-check the materials in your cart are correct and proceed to checkout.







9. Verify your information in "Payment Method" box and place order. (Note: Payment method information is to input the address the materials will be delivered to. Material orders are free of charge.)



10. You will receive confirmation to the email associated with your account.

